

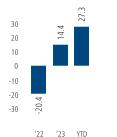
Mackenzie Betterworld Global Equity Fund Series F

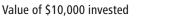
Global Equity

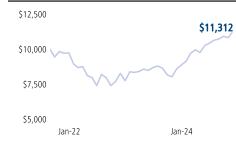
Compound Annualized Returns [‡]	11/30/2024
1 Month 3 Months Year-to-date 1 Year 2 Years	5.3% 27.3% 31.5% 16.9%
3 Years Since inception (Sep. 2021)	5.2%
Regional Allocation	10/31/2024
CASH & EQUIVALENTS Cash & Equivalents	0.5%
OVERALL United States United Kingdom Netherlands France Japan Ireland Italy Denmark Germany Other	67.6% 5.1% 4.9% 4.7% 3.4% 2.3% 1.7% 1.6% 3.1%
Sector Allocation	10/31/2024
Information Technology Financials Health Care Consumer Discretionary Industrials Communication Serv. Consumer Staples Materials Utilities Real Estate Cash & Equivalents	25.5% 17.0% 11.1% 10.4% 10.1% 8.8% 5.3% 4.4% 4.3% 2.6% 0.5%
Portfolio Managers	
Mackenzie Betterworld Team	

Andrew Simpson

Calendar Year Returns (%) 11/30/2024







Major Holdings*** 10/31/2024 Major Holdings Represent 35.0% of the fund Apple Inc 5.6% **NVIDIA** Corp 5.5% Microsoft Corp 5.5% Amazon.com Inc 4.0% Alphabet Inc 3.6% JPMorgan Chase & Co 2.5% Visa Inc 2.2% Eli Lilly & Co 2.1% Costco Wholesale Corp 2.1% CRH PLC 1.9%

TOTAL NUMBER OF EQUITY HOLDINGS: 63

Fund Risk Measures (3 year)			11/29/2024
Annual Std Dev	16.08	Beta	1.18
B'mark Annual Std	13.13	R-squared	0.93
Dev.		Sharpe Ratio	0.09
Alpha	-7.94		
Source: Mackenzie Inves	tments		

4 Key Fund Data

11/30/2024

Total Fund	Assets:		\$	100.1 million
NAVPS (11				C\$11.26
MER (as of	••••••	F: 1.0	7% A: 2.56%	
Managem	Management Fee: F: 0.80% A: 2.00			0% A: 2.00%
Benchmar	k**: MSCI	World	ex-Fos	sil fuels CDN
Last Paid I	Distribution:	•••••	•••••	•••••
SERIES	FREQUENCY	AMO	UNT	DATE
F	Annually	0.02	54	12/22/2023
FB	Annually	0.00	36	12/22/2023
PWFB	Annually	0.02	77	12/22/2023
Fund Cod	es:			
SERIES (C	\$) PREFIX	FE	BE	LL3 *
F	MFC	8336	_	
А	MFC	8331	8332	2 8333
FB	MFC	8339	_	—
PW	MFC	8342	—	—
PWFB	MEC	8343		

Additional fund series available at

mackenzieinvestments.com/fundcodes

Why Invest in this fund?

- A core, diversified equity portfolio designed to deliver competitive returns and mitigate risk by investing in businesses with sustainable revenues that address the needs of all their stakeholders.
- Global large cap investments with a small-mid cap component to boost growth potential.
- Expert team with decades of experience and a proprietary investment process that includes fundamental research and active engagement with companies.

Risk Tolerance

LOW	MEDIUM	HIGH
LOW	WEDIOW	mon

|--|

.....

• Effective June 1, 2022, the redemption charge purchase option, and the low-load purchase option are no longer available for purchase, including those made through systematic purchase plans such as preauthorized contribution plans. Switching from securities of a Mackenzie Fund previously purchased under the redemption charge or low-load purchase options to securities of another Mackenzie Fund, under the same purchase option, will continue to be available until such redemption schedules expire.

" The MSCI World Index is a free float adjusted, market capitalization weighted index that is designed to measure the equity market performance of developed markets. It consists of 24 developed market country indices.

^{***} The major holdings of the Fund may, but do not necessarily, represent the largest holdings of the Fund. Rather, the major holdings are selected for their overall significance in evaluating the investment portfolio. [‡] Commissions, trailing commissions, management fees, and expenses all may be associated with mutual fund investments. Please read the prospectus before investing. The indicated rates of return the historical annual compounded total returns as of November 29, 2024 including changes in unit value and reinvestment of all distributions and do not take into account sales, redemption, distribution, or optional charges or income taxes payable by any securityholder that would have reduced returns. Mutual funds are not guaranteed, their values change frequently and past performance may not be repeated. Standard deviation provides a measure of the variability of returns that have occurred relative to the average return. The higher the standard deviation, the greater is the range of returns that has been experienced. Standard deviation is commonly used as a measure of risk.